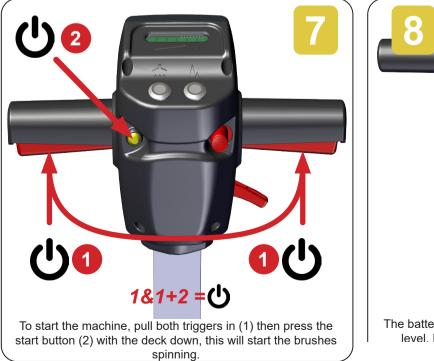
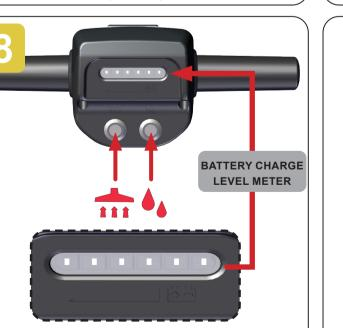
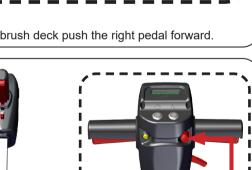
GTI FloorCare

244NX/244NX-R Operating Guide









The battery power indicator will illuminate to show the power level. Press the Vacuum on button & Water on button.

For more training videos and info visit:

www.US-GTI.com





FINISH

When finished raise the handle to the start position. Press the handle lock button (Make sure handle is locked into upright position before letting go). Raise the floor tool using the toecap locations to the rear of the floor-tool. Raise the brush deck by pushing the right pedal down.

